

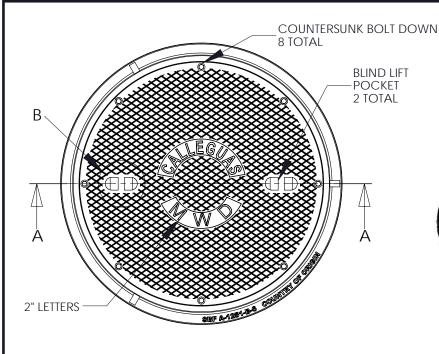
South Bay Foundry

WWW.SOUTHBAYFOUNDRY.COM

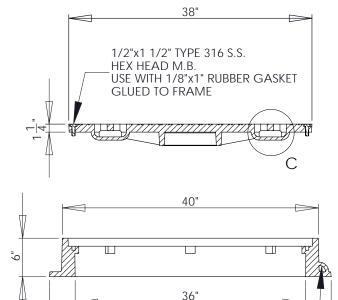
PHONE: (619) 956-2780 FAX: (619) 956-2788

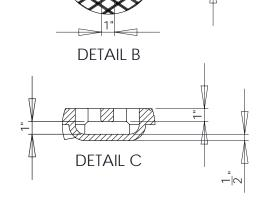
SBF A-1251-B-6

36" MANHOLE BOLTED FRAME AND COVER **CALLEGUAS MWD**









SET WEIGHT	
FRAME	365 LB
COVER	325 LB
TOTAL	690 LB

GENERAL INFORMATION

LIFTING HOOK 3@120°

*MATERIALS CONFORM TO ASTM A48 CLASS 35B
*CASTINGS SHALL BE DIPPED IN BLACK BITUMINOUS PAINT
*BEARING SURFACES MACHINED FOR CLOSE, QUIET FIT

SECTION A-A

- *FRAME AND COVER MEETS H-20 WHEEL LOADING
- *FRAME AND COVER ARE BOLTED AND WATER TIGHT

APPROVED

BY:

TITLE:

AGENCY:

DATE: