

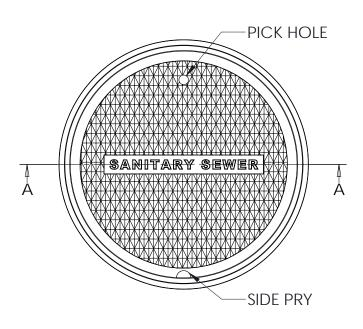
South Bay Foundry

WWW.SOUTHBAYFOUNDRY.COM

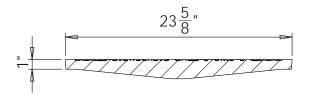
PHONE: (619) 956-2780 FAX: (619) 956-2788

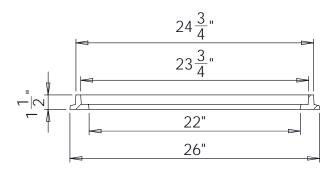
SBF 1530

22" MANHOLE FRAME AND COVER **SANITARY SEWER**









SECTION A-A

| ID# | A4330 | A4390 | |
|--------|---------|-------------|--------|
| SIZE | 22" (F) | 23-5/8" (C) | TOTAL |
| WEIGHT | 30 LB | 100 LB | 130 LB |

GENERAL INFORMATION

- *MATERIAL: GREY CAST IRON ASTM A48 CLASS 30B
- *BEARING SURFACES MACHINED FOR CLOSE, QUIET FIT *FINISH: DIPPED IN BLACK BITUMINOUS PAINT
- *MEETS H-20 WHEEL LOAD REQUIREMENTS

| APPROVED | | |
|----------|--|--|
| BY: | | |
| TITLE: | | |
| AGENCY: | | |
| DATE: | | |