

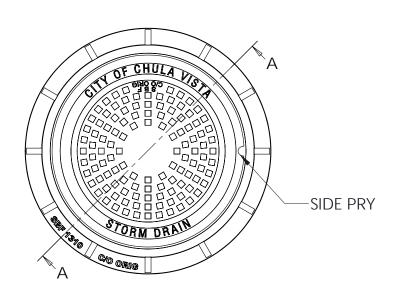
South Bay Foundry

WWW.SOUTHBAYFOUNDRY.COM

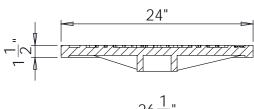
PHONE: (619) 956-2780 FAX: (619) 956-2788

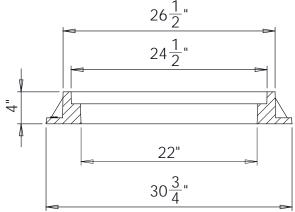
SBF 1310

22" MANHOLE FRAME AND COVER CHULA VISTA STORM DRAIN









TION A-A		

SET WEIGHT			
FRAME	175 LB		
COVE	R 155 LB		
TOTAL	330 LB		

A1000 / A1032

GENERAL INFORMATION

- *MATERIAL: GREY CAST IRON ASTM A48 CLASS 30B
- *BEARING SURFACES MACHINED FOR CLOSE, QUIET FIT
- *FINISH: DIPPED IN BLACK BITUMINOUS PAINT

SEC

*MEETS H-20 WHEEL LOAD REQUIREMENTS

APPROVED		
BY:		
TITLE:		
AGENCY:		
DATE:	10/1/2012	