

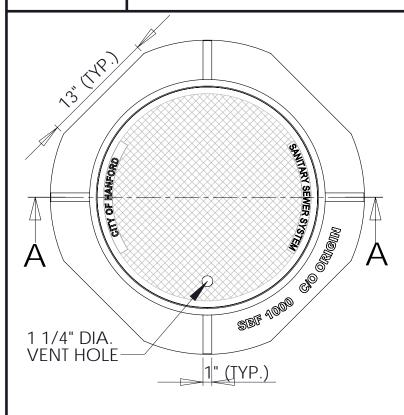
South Bay Foundry

WWW.SOUTHBAYFOUNDRY.COM

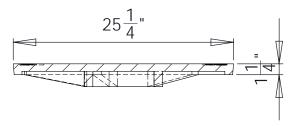
PHONE: (619) 956-2780 FAX: (619) 956-2788

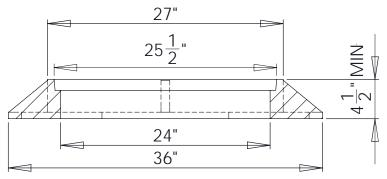
SBF 1000

24" MANHOLE FRAME AND COVER HANFORD SANITARY SEWER









SET WEIGHT							
FRAME	180						
COVER	147						
TOTAL	327						

SECTION A-A

GENERAL INFORMATION

- *MATERIAL: GREY CAST IRON ASTM A48 CLASS 30B *BEARING SURFACES MACHINED FOR CLOSE, QUIET FIT *FINISH: DIPPED IN BLACK BITUMINOUS PAINT
- *MEETS H-20 WHEEL LOAD

ΛГ	\neg		$\overline{}$	Α.	- /		

BY:

TITLE:

AGENCY:

DATE: