

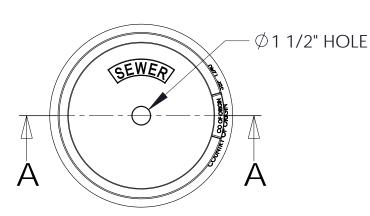
## South Bay Foundry

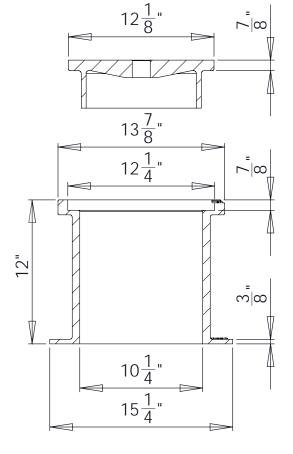
**SBF 1240** 

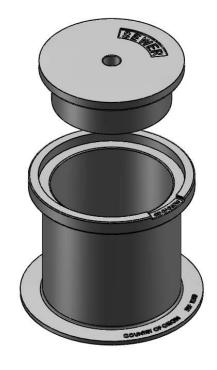
10 1/4" SEWER CLEANOUT

WWW.SOUTHBAYFOUNDRY.COM

PHONE: (619) 956-2780 FAX: (619) 956-2788







SET WEIGHT	
FRAME	70 LB
LID	40 LB
TOTAL	110 LB

## **SECTION A-A**

## **GENERAL INFORMATION**

- \*MATERIALS CONFORM TO ASTM 48 CLASS 35B
  \*BEARING SURFACES MACHINED FOR CLOSE, QUIET FIT
  \*CASTINGS SHALL BE DIPPED IN BLACK BITUMINOUS PAINT
  \*FRAME AND COVER MEETS H-20 WHEEL LOADING

	APPROVED
BY:	

TITLE: AGENCY:

DATE: