

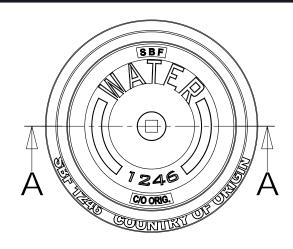
## South Bay Foundry

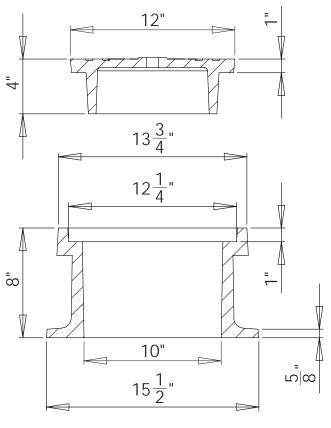
**SBF 1246 W** 

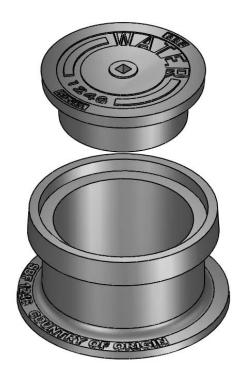
10" GATE CAP **WATER** 

WWW.SOUTHBAYFOUNDRY.COM

PHONE: (619) 956-2780 FAX: (619) 956-2788







SET WEIGHT	
FRAME	85 LB
COVER	40 LB
TOTAL	125 LB

## **SECTION A-A**

## **GENERAL INFORMATION**

- \*MATERIALS CONFORM TO ASTM A48 CLASS 35B
  \*CASTINGS SHALL BE DIPPED IN BLACK BITUMINOUS PAINT
- \*FRAME AND COVER MEETS H-20 WHEEL LOADING

APPROVED

BY:

TITLE:

AGENCY:

DATE: