

South Bay Foundry

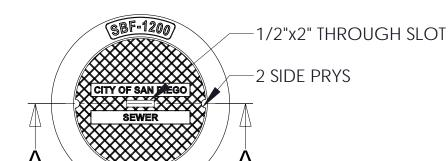
WWW.SOUTHBAYFOUNDRY.COM

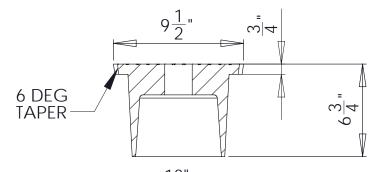
PHONE: (619) 956-2780 FAX: (619) 956-2788

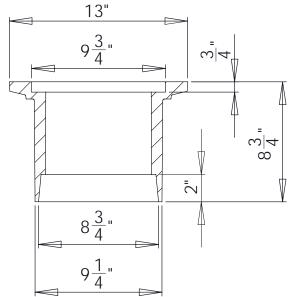
SBF 1200

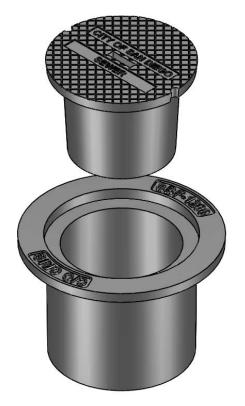
8" FRAME AND LID

CITY OF SAN DIEGO SEWER









SET W	EIGHT
FRAME	50 LB
LID	40 LB
TOTAL	90 LB

SECTION A-A

GENERAL INFORMATION

- *MATERIALS CONFORM TO ASTM A48 CLASS 35B
 *BEARING SURFACES MACHINED FOR CLOSE, QUIET FIT
 *CASTINGS SHALL BE DIPPED IN BLACK BITUMINOUS PAINT
 *FRAME AND COVER MEETS H-20 WHEEL LOADING

APPRUVED

BY:

TITLE:

AGENCY:

DATE: